

# PI COFFEE TABLE ASSEMBLY INSTRUCTIONS FOR COFFEE TABLE INSTALLATION

#### HARDWARE ENCLOSED



JCBC SCREW M6x40 (8pcs)

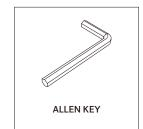


WASHER M6 (8pcs)

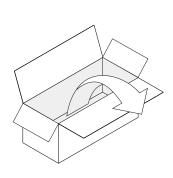


SPRING WASHER M6 (8pcs)

#### **TOOL ENCLOSED**





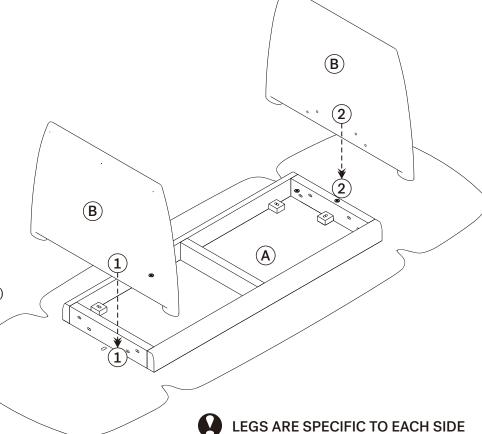


### IN YOUR PACKAGE:

ASSEMBLY INSTRUCTIONS HARDWARE & TOOLS (AS LISTED ABOVE)

## PARTS TO BE INSTALLED A. TABLE TOP 1pc

B. LEGS 2pcs



## **SYMBOLS**



DIRECTION



NUMBER OF PERSONS NEEDED



USE HAND



USE ALLEN KEY
TO TIGHTEN

#### NOTICE



# Ethnicraft

# PI COFFEE TABLE ASSEMBLY INSTRUCTIONS FOR COFFEE TABLE INSTALLATION

